
BIERUNE



LEAK-FREE SHOWER PODS

NEPTUNELEAKFREE.COM



LEAK-FREE SHOWER PODS

We are Ireland's leading manufacturer of Leak-Free, Maintenance-Free Shower Pods, combining innovative technology with superior engineering.

Our shower pods offer a *leakproof guarantee*, providing a complete, Maintenance-Free solution for all your showering needs. For over 10 years, we have been the preferred choice for Landlords, Architects, Commercial Designers, and Facilities Managers.


Crafted from durable GRP, Neptune shower pods are an attractive, hard wearing solution that enhances any bathroom with their long-lasting high gloss finish.

LEAK-FREE, MAINTENANCE-FREE SHOWER PODS

Ideal for Residential, Commercial, and Facilities Management applications.

ENEPTUNE

LEAK-FREE FOR LIFE.







CONTENTS

9 LEAK-FREE FOR LIFE
11 WHAT IS IT MADE FROM?

12 QUADRANT PODS
16 SQUARE & RECTANGLE PODS
18 ALCOVE PODS

20 PRODUCT INDEX WITH
MATCHING SHOWER DOORS
26 TECHNICAL POD DRAWINGS
32 WHAT ARE NEPTUNE SHOWER PODS
33 FREQUENTLY ASKED QUESTIONS

ENEPTUNE



Our advanced technology and superior engineering offer a comprehensive showering solution with a leakproof guarantee, providing you with peace of mind and ultimate convenience.

LEAK-FREE FOR LIFE

- ✓ Strong & Durable
- Anti-bacterial
- Easy to Install
- ✓ Fitted to Walls
- Completely Encapsulated
- ✓ No Tiling
- **✓** No Grouting
- No Staining
- **✓** No Mould
- ✓ No Limescale Build-up

ENEPTUNE



WHAT IS IT MADE FROM?

Layer 1 - Isophthalic Anti Bacterial Coating
Offers exceptional strength, easy cleaning,
high heat resistance, and outstanding
corrosion protection.

Layer 2 - High-Grade GRP

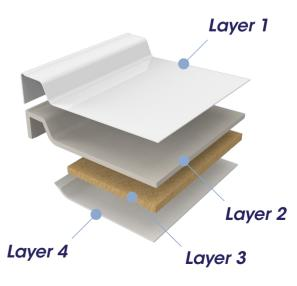
(Glass Reinforced Polymer) - The same material used in yachts, ensuring years of water resistant, trouble free use.

Layer 3 - Resin-Infused Particle Board

Adds rigidity and strength, allowing direct attachment of accessories without wall penetration.

Layer 4 - GRB Encapsulation

Completely seals the unit, making it moisture-proof for lasting durability.



QUADRANT& OFFSET QUADRANT



NEPTUNE -	NEPTUNE - QUADRANT PODS (TO SUIT 1 DOOR)					
DESCRIPTION (mm)	HEIGHT (mm)	CODE				
800 x 800	2080	NS2Q800x800CW				
900 x 900	2080	NS2Q900x900CW				
1000 x 1000	2070	NS2Q1000x1000CW				

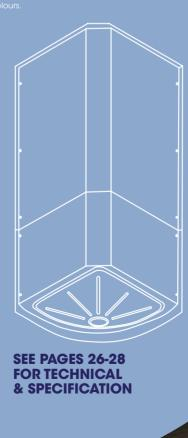
NEPTUNE -	NEPTUNE - OFFSET QUADRANT PODS (10 SUIT I DOOR)							
DESCRIPTION (mm)	HAND	HEIGHT (mm)	CODE					
1000 x 800	LEFT	2060	NS2Q1000x800LHCW					
1000 x 800	RIGHT	2060	NS2Q1000x800RHCW					
1200 x 800	LEFT	2100	NS2Q1200x800LHCW					
1200 x 800	RIGHT	2100	NS2Q1200x800RHCW					
1200 x 900	LEFT	2065	NS2Q1200x900LHCW					
1200 x 900	RIGHT	2065	NS2Q1200x900RHCW					

For Offset Pods - choose the handing to suit your room.

Shower doors are sold and priced separately to Neptune Pods.

90mm high flow Chrome waste included as standard with all pods. see page 25 for alternative colours











QUADRANT& OFFSET QUADRANT

NEPTUNE - QUADRANT PODS (WILL SUIT ONE DOOR OR TWO DOOR)					
DESCRIPTION (mm)	HEIGHT (mm)	CODE			
800 x 800	2080	NS2Q800x800CW			
900 x 900	2080	NS2Q900x900CW			

NEPTUNE - OFFSET QUADRANT PODS (WILL SUIT ONE DOOR OR TWO DOOR)							
DESCRIPTION (mm)	HAND	HEIGHT (mm)	CODE				
1000 x 800	LEFT	2060	NS2Q1000x800LHCW				
1000 x 800	RIGHT	2060	NS2Q1000x800RHCW				
1200 x 800	LEFT	2100	NS2Q1200x800LHCW				
1200 x 800	RIGHT	2100	NS2Q1200x800RHCW				
1200 x 900	LEFT	2065	NS2Q1200x900LHCW				
1200 x 900	RIGHT	2065	NS2Q1200x900RHCW				

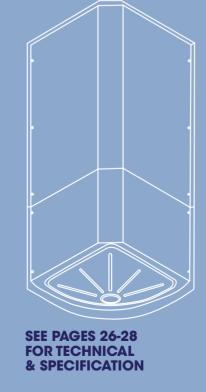
For Offset Pods - choose the handing to suit your room.

Shower doors are sold and priced separately to Neptune Pods.

Shower doors die sold did priced separately to Neptune Pods.



ABOVE: Shown with SLIMLINE CAPELLA 2 Door Quadrant in Siver OPPOSITE: Shown with VERVE 2 Door Quadrant in Silver





SQUARE & RECTANGLE

NEPTUNE - SQUARE CORNER PODS						
DESCRIPTION (mm)	HEIGHT (mm)	CODE				
800 x 800	2100	NS2S800x800CW				
900 x 900	2080	NS2S900x900CW				

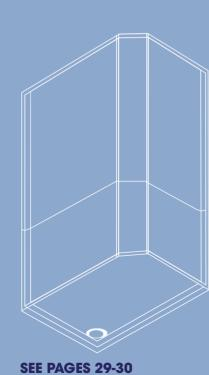
NEPTUNE - RECTANGLE CORNER PODS							
DESCRIPTION (mm)	HAND	HEIGHT (mm)	CODE				
1200 x 800	LEFT	2060	NS2R1200x800LHCW				
1200 x 800	RIGHT	2060	NS2R1200x800RHCW				
1200 x 900	LEFT	2080	NS2R1200x900LHCW				
1200 x 900	RIGHT	2080	NS2R1200x900RHCW				

For Rectangle Corner Pods - choose the handing to suit your room. Shower doors are sold and priced separately to Neptune Pods.

90mm high flow Chrome waste included as standard with all pods, see page 25 for alternative colours.



ABOVE: Shown with VERVE Slider with Side Panel in Silver OPPOSITE: Shown with VERVE Slider with Side Panel in Matte Black



SEE PAGES 29-30 FOR TECHNICAL & SPECIFICATION





ALCOVES

NEPTUNE - ALCOVE PODS						
DESCRIPTION (mm)	HEIGHT (mm)	CODE				
800 x 800 3 SIDED ALCOVE	2145	NS3ALC800x800CW				
900 x 900 3 SIDED ALCOVE	2070	NS3ALC900x900CW				
1000 x 800 3 SIDED ALCOVE	2065	NS3ALC1000x800CW				
1200 x 800 3 SIDED ALCOVE	2085	NS3ALC1200x800CW				

Shower doors are sold and priced separately to Neptune Pods

90mm high flow Chrome waste included as standard with all pods, see page 25 for alternative colour



ABOVE: Shown with VERVE Pivot Door 760 in Silver
OPPOSITE: Shown with SLIMLINE CAPELLA Slider Door 1200 in Silver

SEE PAGE 31
FOR TECHNICAL
& SPECIFICATION



EE PAGE 24 FOR DOOR OPTIONS

NEPTUNE & FLAIR - PRODUCT LISTINGS

NEPTUNE - QUADRANT PODS

NEPTUNE DESCRIPTION (mm)		HEIGHT (mm)	CODE		
800 x 800 QUADRANT 2080		2080	NS2Q800x800CW		
FLAIR COLLECTION	DESCRIPTION		CODE SILVER	CODE MATTE BLACK	CODE BRUSHED BRASS
HYDRO EXPRESS	2 DOOR 800 SLIDING		HYCQ80SC	-	-
VERVE PRO	2 DOOR 800 SLIDING		VCQ80SC	-	-
VERVE PRO	1 DOOR 800 SLIDING		VOCQ80SC	-	-
SLIMLINE CAPELLA	2 DOOR 8	300 SLIDING	STCQ80SC	-	-

NEPTUNE DESCRIPTION (mm)		HEIGHT (mm)	CODE		
900 x 900 QUADRANT 2080		NS2Q900x900CW			
FLAIR COLLECTION	DESCRIPTION		CODE SILVER	CODE MATTE BLACK	CODE BRUSHED BRASS
HYDRO EXPRESS	2 DOOR 900 SLIDING		HYCQ90SC	-	-
VERVE PRO	2 DOOR 900 SLIDING		VCQ90SC	-	-
VERVE PRO	1 DOOR 900 SLIDING		VOCQ90SC	VOCQ90BC	-
SLIMLINE CAPELLA	2 DOOR 900 SLIDING		STCQ90SC	-	-
ILI	1 DOOR 9	000 SLIDING	ILICOQ90SC	ILICOQ90BC	ILICOQ90BRBC

NEPTUNE DESCRIPTION (mm)		HEIGHT (mm)	CODE			
1000 x 1000 QUADRANT 2070		2070	NS2Q1000x1000CW			
FLAIR COLLECTION	DESCRIPTION	ON	CODE SILVER	CODE MATTE BLACK	CODE BRUSHED BRASS	
VERVE PRO	1 DOOR 1000 SLIDING		VOCQ100SC	VOCQ100BC	-	
SLIMLINE CAPELLA	2 DOOR 1	000 SLIDING	STCQ100SC	-	-	



Neptune Pod shown with SLIMLINE CAPELLA 2 Door 900 Quadrant in Silver - CODE: STCQ90SC



Neptune Pod shown with VERVE 1 Door 900 Quadrant Left Hand in Matte Black - CODE: VOCQ90BC

NEPTUNE - OFFSET QUADRANT PODS

NEPTUNE DESCRIPTION (mm)	HAND (mm)	HEIGHT	CODE			
1000 x 800 OFFSET QUADRANT		LEFT	2060	NS2Q1000x800LHCW		
1000 x 800 OFFSET QUADRANT		RIGHT	2060	NS2Q1000x800RHCW		
FLAIR COLLECTION	DESCRIPTION	CODE SILVER			CODE MATTE BLACK	CODE BRUSHED BRASS
HYDRO EXPRESS	2 DOOR 1000x800 SLIDING	HYCQ80X	100SC		-	-
VERVE PRO	2 DOOR 1000x800 SLIDING	VCQ80X10	OOSC		-	-
VERVE PRO	1DOOR 1000x800 SLIDING	VOCQ80X	VOCQ80X100SC		VOCQ80X100BC	-
SLIMLINE CAPELLA	2 DOOR 1000x800 SLIDING	STCQ80X1	STCQ80X100SC		-	-
ILI	1 DOOR 1000x800 SLIDING	ILICOQ80>	(100SC		ILICOQ80X100BC	-

NEPTUNE DESCRIPTION (mm)	HAND (mm)	HEIGHT	CODE	CODE			
1200 x 800 OFFSET QUADRANT		LEFT	2100	NS2Q1200	NS2Q1200x800LHCW		
1200 x 800 OFFSET QUADRANT		RIGHT	2100 NS2Q1200x800RHCW				
FLAIR COLLECTION	DESCRIPTION	CODE SILVER			CODE MATTE BLACK	CODE BRUSHED BRASS	
HYDRO EXPRESS	2 DOOR 1200x800 SLIDING	HYCQ80X	120SC		-	-	
VERVE PRO	2 DOOR 1200x800 SLIDING	VCQ80X1	20SC		-	-	
VERVE PRO	1 DOOR 1200x800 SLIDING	VOCQ80X	VOCQ80X120SC		VOCQ80X120BC	-	
SLIMLINE CAPELLA	2 DOOR 1200x800 SLIDING	STCQ80X1	STCQ80X120SC		-	-	
ILI	1 DOOR 1200x800 SLIDING	ILICOQ80>	(120SC		ILICOQ80X120BC	ILICOQ80X120BRBC	

NEPTUNE DESCRIPTION (mm)	HAND (mm)	HEIGHT	CODE				
1200 x 900 OFFSET	LEFT	2065	NS2Q1200	N\$2Q1200x900LHCW			
1200 x 900 OFFSET QUADRANT		RIGHT	2065	NS2Q1200x900RHCW			
FLAIR COLLECTION	DESCRIPTION	CODE SILVER			CODE MATTE BLACK		CODE BRUSHED BRASS
HYDRO EXPRESS	2 DOOR 1200x900 SLIDING	HYCQ90X	120SC		-		-
VERVE PRO	2 DOOR 1200x900 SLIDING	VCQ90X1	VCQ90X120SC		-		-
VERVE PRO	1 DOOR 1200x900 SLIDING	VOCQ90X	VOCQ90X120SC		VOCQ90X120BC		-
SLIMLINE CAPELLA	2 DOOR 1200x900 SLIDING	STCQ90X1	STCQ90X120SC		-		-
ILI	1 DOOR 1200x900 SLIDING	ILICOQ90	X120SC		ILICOQ90X120BC		ILICOQ90X120BRBC

NEPTUNE & FLAIR - PRODUCT LISTINGS

NEPTUNE - SQUARE CORNER PODS

NEPTUNE DESCRIPTION (mm)			CODE				
800 x 800 SQUARE		2100	NS2S800x800CW				
FLAIR COLLECTION	DOOR DESCRIPTION	ON	CODE SILVER	CODE MATTE BLACK	CODE BRUSHED BRASS		
HYDRO EXPRESS REQUIRES SIDE PANEL	BIFOLD 80 FRAMELESS	00 Side Panel	HYBF80SC HYSP80SC	-	-		
HYDRO EXPRESS REQUIRES SIDE PANEL	PIVOT 800 FRAMELESS) Side Panel	HYPD80SC HYSP80SC	-	-		
HYDRO EXPRESS	CORNER	ENTRY 800	HYCE80SC	-	-		
VERVE PRO REQUIRES SIDE PANEL	BIFOLD 800 FRAMELESS SIDE PANEL		VBF80SC VSP80SC	VBF80BC VSP80BC	-		
VERVE PRO REQUIRES SIDE PANEL	PIVOT 800 FRAMELESS SIDE PANEL		VPD80SC VSP80SC	VBF80BC VSP80BC	-		
VERVE PRO	CORNER	ENTRY 800	VCE80SSC	VCE80SBC	-		
SLIMLINE CAPELLA REQUIRES SIDE PANEL	BIFOLD 800 FRAMELESS SIDE PANEL		STBF80SC STSP80SC	-	-		
SLIMLINE CAPELLA REQUIRES SIDE PANEL	PIVOT 800 FRAMELESS SIDE PANEL		STPD80SC STSP80SC	-	-		
SLIMLINE CAPELLA	CORNER ENTRY 800		STCE80SC	-	-		
ILI REQUIRES SIDE PANEL	BIFOLD 80 FRAMELESS	00 Side Panel	ILIBF80SC ILISP80SC	ILIBF80BC ILISP80BC	ILIBF80BRBC ILISP80BRBC		
ILI REQUIRES SIDE PANEL	HINGE 80 FRAMELESS	O SIDE PANEL	ILIHD80SC ILISP80SC	ILIHD80BC ILISP80BC	-		

NEPTUNE DESCRIPTION (mm)			CODE				
900 x 900 SQUARE		2080	NS2S900x900CW				
FLAIR COLLECTION	DOOR DESCRIPTION	ON	CODE SILVER	CODE MATTE BLACK	CODE BRUSHED BRASS		
HYDRO EXPRESS REQUIRES SIDE PANEL	BIFOLD 90 FRAMELESS	-	HYBF90SC HYSP90SC	-	-		
HYDRO EXPRESS REQUIRES SIDE PANEL	PIVOT 900 FRAMELESS		HYPD90SC HYSP90SC	-	-		
HYDRO EXPRESS	CORNER	ENTRY 900	HYCE90SC	-	-		
VERVE PRO REQUIRES SIDE PANEL	BIFOLD 900 FRAMELESS SIDE PANEL		VBF90SC VSP90SC	VBF90BC VSP90BC	-		
VERVE PRO REQUIRES SIDE PANEL	PIVOT 900 FRAMELESS SIDE PANEL		VPD90SC VSP90SC	VPD90BC VSP90BC	-		
VERVE PRO	CORNER	ENTRY 900	VCE90SSC	VCE90SBC	-		
SLIMLINE CAPELLA REQUIRES SIDE PANEL	BIFOLD 900 FRAMELESS SIDE PANEL		STBF90SC STSP90SC	-	-		
SLIMLINE CAPELLA REQUIRES SIDE PANEL	PIVOT 900 FRAMELESS SIDE PANEL		STPD90SC STSP90SC	-	-		
SLIMLINE CAPELLA	CORNER ENTRY 900		STCE90SC	-	-		
ILI REQUIRES SIDE PANEL	BIFOLD 900 FRAMELESS SIDE PANEL		ILIBF90SC ILISP90SC	ILIBF90BC ILISP90BC	ILIBF90BRBC ILISP90BRBC		
ILI REQUIRES SIDE PANEL	HINGE 900 FRAMELESS SIDE PANEL		ILIHD90SC ILISP90SC	ILIHD90BC ILISP90BC	-		

NEPTUNE - RECTANGLE CORNER PODS

NEPTUNE DESCRIPTION (mm)		HAND (mm)	HEIGHT	CODE				
1200 x 800 RECTANGLE		LEFT	2060	NS2R1200	NS2R1200x800LHCW			
1200 x 800 RECTAN	IGLE	RIGHT	2060	NS2R1200x800RHCW				
FLAIR COLLECTION	DOOR DESCRIPTION	CODE SILVER			CODE MATTE BLACK	COI BRU	DE SHED BRASS	
HYDRO EXPRESS REQUIRES SIDE PANEL	SLIDER 1200 FRAMELESS SIDE PANEL		HYSA120SC HYSP80SC		-			
VERVE PRO REQUIRES SIDE PANEL	SLIDER 1200 FRAMELESS SIDE PANEL	VSA120SC VSP80SC	VSA120SC VSP80SC		VSA120BC VSP80BC			
VERVE PRO (LEFT) REQUIRES SIDE PANEL	LEVEL ACCESS SLIDER 1200 FRAMELESS SIDE PANEL	VSASS120I VSP80SC	VSASS120LSC VSP80SC		-			
VERVE PRO (RIGHT) REQUIRES SIDE PANEL	LEVEL ACCESS SLIDER 1200 FRAMELESS SIDE PANEL	VSASS120I VSP80SC	VSASS120RSC VSP80SC		-			
VERVE PRO REQUIRES SIDE PANEL	3 PANEL SLIDER 1200 FRAMELESS SIDE PANEL	V3SA120S VSP80SC	V3SA120SC VSP80SC		-	-		
SLIMLINE CAPELLA REQUIRES SIDE PANEL	SLIDER 1200 FRAMELESS SIDE PANEL	STSA120SC STSP80SC	STSA120SC STSP80SC		-			
SLIMLINE CAPELLA	CORNER ENTRY	STCE80x12	STCE80x120SC		-	-		
ILI REQUIRES SIDE PANEL	SLIDER 1200 FRAMELESS SIDE PANEL	ILISA120SC ILISP80SC	ILISA120SC ILISP80SC		ILISA120BC ILISP80BC		A120BRBC P80BRBC	

NEPTUNE DESCRIPTION (mm)		HAND (mm)	HEIGHT	CODE				
1200 x 900 RECTAN	IGLE	LEFT	2080	N\$2R1200x900LHCW				
1200 x 900 RECTAN	IGLE	RIGHT	2080	NS2R1200	NS2R1200x900RHCW			
FLAIR COLLECTION	DOOR DESCRIPTION	CODE SILVER			CODE MATTE BLACK	CODE BRUSHED BRASS		
HYDRO EXPRESS REQUIRES SIDE PANEL	SLIDER 1200 FRAMELESS SIDE PANEL	HYSA120S0 HYSP90SC	HYSA120SC HYSP90SC		-	-		
VERVE PRO REQUIRES SIDE PANEL	SLIDER 1200 FRAMELESS SIDE PANEL	VSA120SC VSP90SC	VSA120SC VSP90SC		VSA120BC VSP90BC	-		
VERVE PRO (LEFT) REQUIRES SIDE PANEL	LEVEL ACCESS SLIDER 1200 FRAMELESS SIDE PANEL	VSASS120L VSP90SC	VSASS120LSC VSP90SC		-	-		
VERVE PRO (RIGHT) REQUIRES SIDE PANEL	LEVEL ACCESS SLIDER 1200 FRAMELESS SIDE PANEL	VSASS120I VSP90SC	VSASS120RSC VSP90SC		-	-		
VERVE PRO REQUIRES SIDE PANEL	3 PANEL SLIDER 1200 FRAMELESS SIDE PANEL	V3SA120S0 VSP90SC	V3SA120SC VSP90SC		-	-		
SLIMLINE CAPELLA REQUIRES SIDE PANEL	SLIDER 1200 FRAMELESS SIDE PANEL	STSA120SC STSP90SC	STSA120SC STSP90SC		-	-		
SLIMLINE CAPELLA	CORNER ENTRY	STCE90x12	STCE90x120SC		-	-		
ILI REQUIRES SIDE PANEL	SLIDER 1200 FRAMELESS SIDE PANEL	ILISA120SC ILISP90SC	ILISA120SC ILISP90SC		ILISA120BC ILISP90BC	ILISA120BRBC ILISP90BRBC		

ACCESSORIES & LEAD TIMES

NEPTUNE - ALCOVE PODS

NEPTUNE DESCRIPTION HEIGHT (mm)		CODE					
800 x 800 3 SIDED ALCOVE 2145		2145	NS3ALC800x800CW				
FLAIR COLLECTION	DESCRIPTION		CODE SILVER	CODE MATTE BLACK	CODE BRUSHED BRASS		
HYDRO EXPRESS	PIVOT 760		HYPD76SC	-	-		
VERVE PRO	PIVOT 760		VPD76SC	-	-		
VERVE PRO	BIFOLD 760		VBF76SC	-	-		
SLIMLINE CAPELLA	PIVOT 800)	STPD80SC	-	-		
SLIMLINE CAPELLA	BIFOLD 800		STBF80SC	-	-		
ILI	BIFOLD 760		ILIBF76SC	ILIBF76BC	-		
ILI	HINGE 76	0	ILIHD76SC	ILIHD76BC	-		

NEPTUNE DESCRIPTION (mm)		HEIGHT (mm)	CODE		
900 x 900 3 SIDED ALCOVE 2070		NS3ALC900x900CW			
FLAIR COLLECTION	DESCRIPTION	ON	CODE SILVER	CODE MATTE BLACK	CODE BRUSHED BRASS
SLIMLINE CAPELLA	PIVOT 900)	STPD90SC	-	-
SLIMLINE CAPELLA	BIFOLD 90	00	STBF90SC	-	-
ILI	BIFOLD 850		ILIBF85SC	-	-
ILI	HINGE 850		ILIHD85SC	ILIHD85BC	-

NEPTUNE DESCRIPTION (mm)		HEIGHT (mm)	CODE		
1000 x 800 3 SIDED ALCOVE 2065		NS3ALC1000x800CW			
FLAIR COLLECTION	DESCRIPTIO	ON	CODE SILVER	CODE MATTE BLACK	CODE BRUSHED BRASS
SLIMLINE CAPELLA	PIVOT 100	00	STPD100SC	-	-
SLIMLINE CAPELLA	BIFOLD 1000		STBF100SC	-	-
SLIMLINE CAPELLA	SLIDER 10	00	STSA100SC	-	-

NEPTUNE DESCRIPTION (mm)		HEIGHT (mm)	CODE		
1200 x 800 3 SIDED ALCOVE 2085		NS3ALC1200x800CW			
FLAIR COLLECTION	DESCRIPTION	ON	CODE SILVER	CODE MATTE BLACK	CODE BRUSHED BRASS
SLIMLINE CAPELLA	PIVOT 120	00	STPD120SC	-	-
SLIMLINE CAPELLA	BIFOLD 12	200	STBF120SC	-	-
SLIMLINE CAPELLA	SLIDER 12	00	STSA120SC	-	-

NEPTUNE - ACCESSORIES

NEPTUNE DESCRIPTION	CODE
QUADRANT & OFFSET QUADRANT FASCIA KIT	NEPFASKITQ
SQUARE & RECTANGLE FASCIA KIT	NEPFASKITSQ/REC
ALCOVE FASCIA KIT	NEPFASKITALC
QUICK FLOW WASTE CHROME	NSQFWFH90mm
QUICK FLOW WASTE MATTE BLACK	ST90MB10-70
QUICK FLOW WASTE WHITE	ST90WH10-70
EASY PLUMB LEG KIT AND FASCIA WHITE	NFASCIA&LEGKIT
NEPTUNE REPAIR KIT WHITE (INC. GEL COAT, CATALYST & INSTRUCTIONS)	NSREPKIT





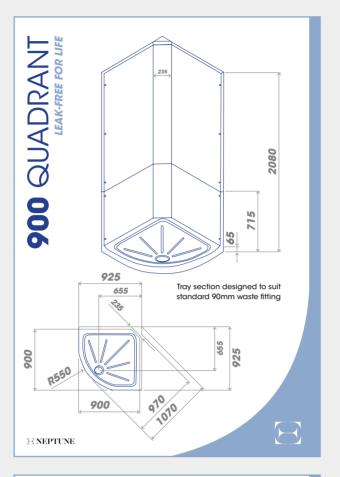
Neptune Pod shown with SLIMLINE CAPELLA Slider Door 1200 in Silver - CODE: STSA120SC

NEPTUNE POD - LEAD TIMES

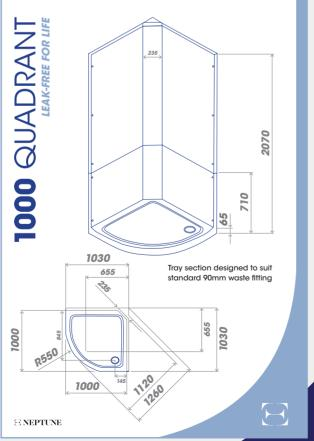
NEPTUNE DESCRIPTION	Lead Time
800 x 800mm Quadrants	5 - 7 Days
900 x 900mm Quadrants	5 - 7 Days
1000 x 1000mm Quadrants	5 - 7 Days
1000 x 800mm Offset Quadrants (Left & Right Hand)	5 - 7 Days
Square Corner 800 x 800mm	5 - 7 Days
Rectangle Corner 1200 x 800mm (Left & Right Hand)	5 - 7 Days
All Other Pods	11 - 14 Days

QUADRANT SPECIFICATIONS

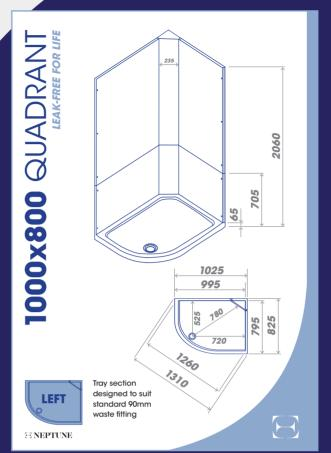
SOO GUADRANT LEAK-FREE FOR LIFE LEAK-FREE FOR LIFE SOO GUADRANT LEAK-FREE FOR LIFE SOO GUADRANT SOO GUADRANT SOO GOADRANT SOO GOADRANTT SOO GOADRANT SOO GOADRANT SOO GOADRANT SOO GOADRANT SOO GOADRANTT SOO GOADRANT SOO GOADRANT SOO GOADRANTT SOO GOADR

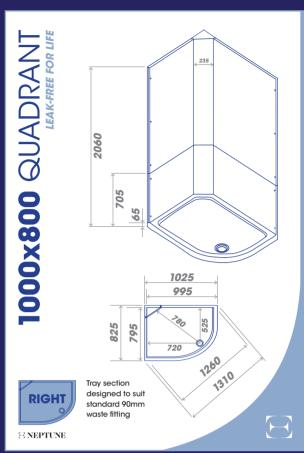






OFFSET QUADRANT SPECIFICATIONS




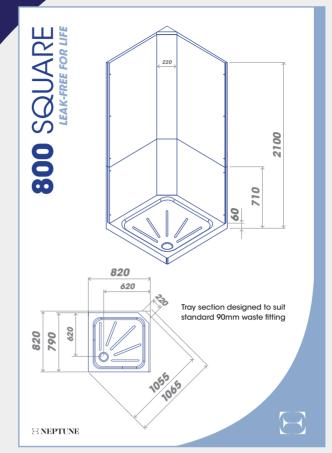


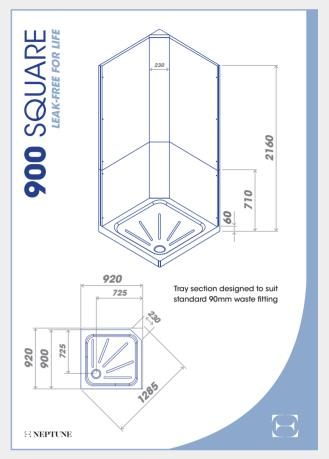


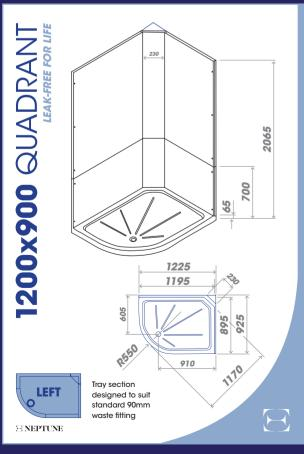
26 27

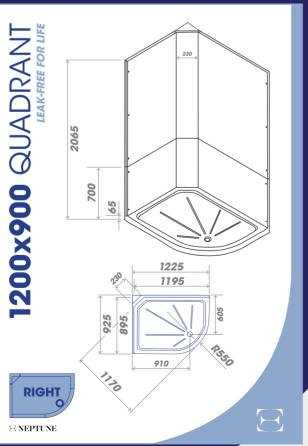
SQUARE & RECTANGLE SPECIFICATIONS





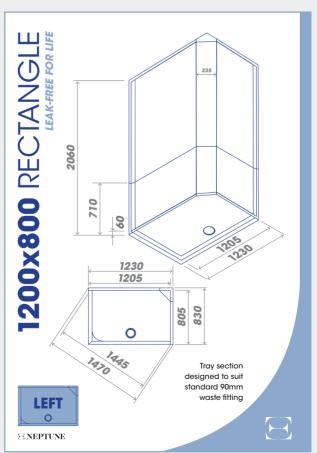


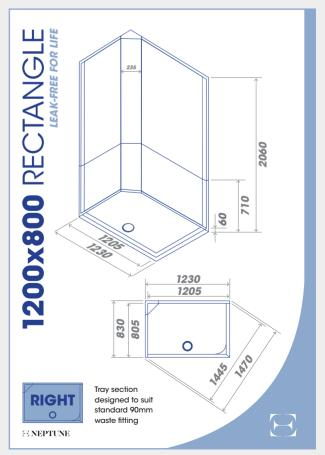




1230

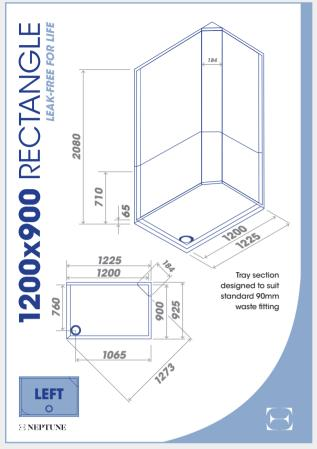
1190

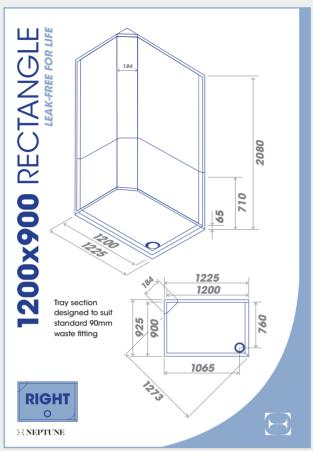





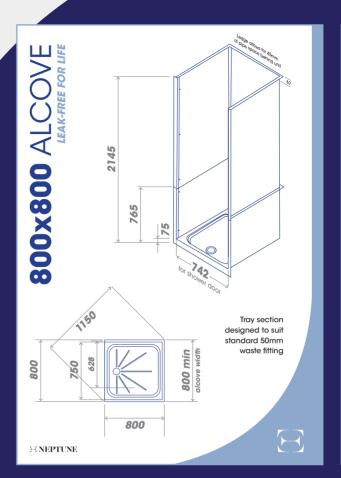
RECTANGLE SPECIFICATIONS

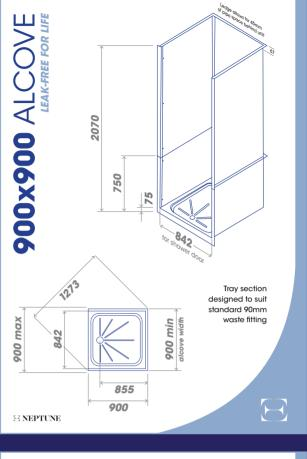
ALCOVE SPECIFICATIONS

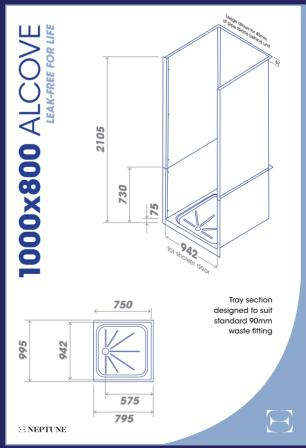


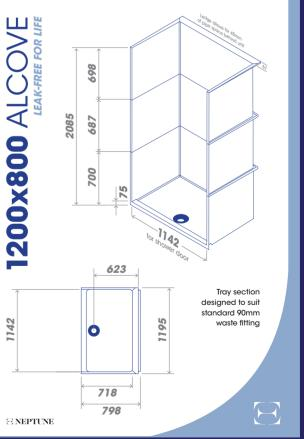
















WHAT ARE NEPTUNE SHOWER PODS?

LEAK-FREE GUARANTEE

Neptune shower pods guarantee a Leak-Free shower experience, providing unmatched water protection and showering with absolute peace of mind.

PROBLEM-SOLVING INNOVATION

Our pods are designed to solve water issues effortlessly, setting a new standard in the industry for leak-free performance.

EFFORTLESS INSTALLATION

Enjoy easy to install Neptune Leak-Free Shower Pods, saving valuable time and effort. The pods can be assembled and fully operational within a few hours. They require no grout or mastic, ensuring a leak-free and maintenance-free showering experience.

DURABLE CONSTRUCTION

Built to last, Neptune pods boast superior durability, ensuring long-lasting performance and reliability in your bathroom.

LEAK-FREE FOR LIFE

FREQUENTLY ASKED QUESTIONS

WHAT IS IT MADE OF?

The unit is very strong, made with a 4 layer construction with 2mm of Marine grade Gel coat on the surface, 6mm of GRP (Fibreglass) behind that, 18mm of Marine ply behind that; and a coating of GRP to encapsulate everything and make it completely impervious to moisture.

WHAT KIND OF ACRYLIC IS USED?

We use an Isophthalic gel coat. This is anti-bacterial, easy clean, very durable and long-lasting. We use an Isophthalic gel coat. This is anti-bacterial, easy clean, very durable and long-lasting.

3

GENERAL INFORMATION

TECHNICAL DRAWINGS & INSTALLATION GUIDES

Our technical drawings and installation guides are available to download from our website. We recommend installation is carried out only once the relevant guide has been read and understood by the installer. Please note all dimensions in this brochure are shown in millimetres unless otherwise stated. They are intended as a guide only and may be subject to a degree of inaccuracy.

SHOWER POD INSTALLATION ADVICE

BEFORE YOU INSTALL YOUR SHOWER POD PLEASE READ ALL INSTRUCTIONS. FAILURE TO DO SO MAY LEAD TO INVALIDATION OF YOUR GUARANTEE.

Neptune Showers Ltd and Flair Showers Ltd will not accept responsibility for any loss or damage, however caused, if the shower pod or enclosure has not been installed as per the instructions.

- Inspect you shower pod before installation. Check for all visual defects. Any defects or damages must be reported before any installation work takes place.
 Failing to do this is acceptance of sale conditions.
- Check walls for electrical cabling or water pipes before drilling.
- Care must be taken during assembly. Neptune Showers Ltd and Flair Showers Ltd will not accept responsibility where incorrect assembly results in undue stress being put on any components in this product.
- If there are any manufacturer defects, please call Neptune Showers on +353 01 825 0840.

Note: If a problem has been caused by incorrect installation, a call-out charge will apply for the technical engineer's time. Subsequent charges will apply if it is possible "to fix" a problem caused by incorrect installation.

PRODUCT GUARANTEE

Neptune Shower pods have a manufacturer defect guarantee of 10 years once installation has been carried out in accordance with the fitting instructions. This guarantee does not cover reasonable wear and tear or damage caused by misuse or accidental damage. The guarantee does not cover damage caused by cleaning products.

Note: Proof of purchase is necessary to confirm your guarantee.

CLEANING GUIDELINES

Use a soft cloth and mild detergent, rinse off thoroughly. Do not use "Spray & leave" cleaning products on the surface as these will cause damage to your product. These include acidic based cleaning products, bleaches, solvents or abrasive pads. Only use detergents, cleaners and limescale removers with a pH of 5-8. The constant use of detergents will degrade the finish of the product over time if not thoroughly rinsed off.

RETURN POLICY

Neptune Showers and Flair Showers will not accept return of any product that has been opened. We do not accept return of any product if the packaging has been damaged. If the product is unopened and not damaged, we will accept the return of the product but a handling fee of €150/£150 will be charged but we reserve the right to review courier costs depending on the location of the pod to be returned.

CONDITIONS OF SALE

Unless otherwise stated, all price quotations are subject to acceptance within 30 days of date of issue. As part of our continuing policy of product improvement, we reserve the right to amend specifications, colours and prices without prior notice. Images are for illustrated purposes only. The colours and finishes shown in the catalogue are as accurate as possible within the limits of the printing process.

The positioning of all shower heads and shower wastes in the brochure is for illustrative purposes only.

*Errors and Omissions Exempt.

BROCHURE INFORMATION

All information contained in this brochure is accurate at the time of going to press. Neptune Showers products are sold by Flair Showers Ireland Ltd who reserve the right to introduce changes and modifications without prior notice. Please note that prices inclusive of VAT are correct at the current rate at time of printing. Whilst every attempt has been made to select images that accurately portray our products, variations in colour and style cannot be avoided. Further variations may also be caused by inconsistency in colour, reproduction and print.

WEBSITE INFORMATION

Full details of all our products and their technical specifications can be found on our website, www. neptuneleakfree.com. We endeavour to regularly keep this updated including details of where to buy our products, copies of our latest brochures and installation details.

CONTACT & CUSTOMER SERVICE

In case of accidental damage, a repair kit is available for your showering pod. For all enquiries contact our customer service team:

Neptune Showers, Rocks Road, Kingscourt, Co. Cavan. Ireland.

T. +353 01 825 0840 E. sales@neptuneleakfree.com

LEAK-FREE MAINTENANCE-FREE SHOWER PODS





ENEPTUNE

Rocks Road
Kingscourt,
Co. Cavan
Ireland
+353 01 825 0840

sales@neptuneleakfree.com

